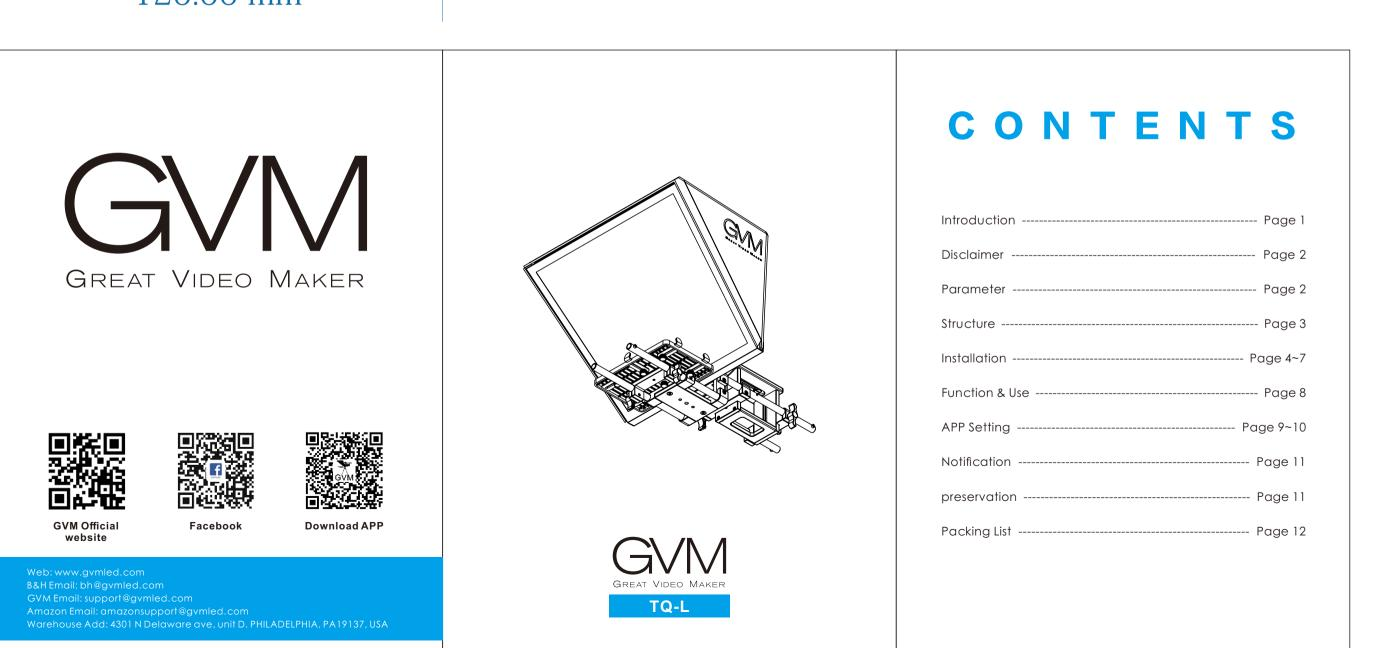
**→** 120.00 mm →



Thanks for using "TQ-L", this product is specially created for senior photography enthusiasts. The product can solve the problem of forgetting words and wrong words in live broadcast/studio photography/YouTube video shooting, making even damage the product or other surrounding items.

The main features of the product are:

broadcasting more relaxed and natural.

- ① The base and bracket made of aluminum alloy make the equipment bot
- ② The whole set of equipment adopts a simple and user-friendly hand-tightening screw structure, which is quick and easy to install. It has a multi-stage installation method. The distance between the 'IPAD bracket' and the 'camera bracket' and the mirror screen and the height of the camera
  - Product Type : Photgraphy Equipmen
- compatible with the installation of IPAD and display screens.
- ① The mirror plane adopts a colorless beam splitter, the surface is multilayer dielectric coating (hard film), no light loss, suitable for all kinds of
- We firmly believe that the correct use of this product will definitely be of great help to your shooting work. It is strongly recommended that you read the

following user guide carefully before using the product. single-lens, single-lens reflex, and cameras.

- Before using this product, please read the text carefully to ensure that the produ has been operated correctly. Failure to follow and do not follow the instructions and warnings in this article may cause injury to you and the people around, or
- warning, understand and acknowledge all the terms and content of this statement, and promise to take full responsibility for the use of this product and the possible

- display isclear, there is no ghost, and the shooting is not worn.

- Once you use this product, you are deemed to have carefully read the disclaimer and

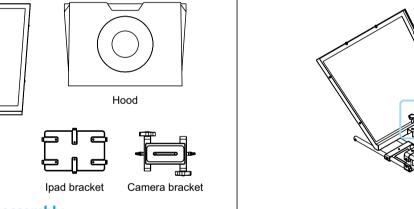
- Product Name : Teleprompter
- can be adjusted as needed. Simple operation and convenient control.
- The shooting aspect is compatible with the installation of SLRital cameras/ camcorders and other photographic equipment; the inscription aspect is
  - Product Weight : 5KG
  - Product Size(mm): 575x415x380
- highdefinition lenses, wide viewing angle design, the prompter document
  - - Commodity origin : China. Huizhou

# **STRUCTURE**

Mirror screen — components

- Product Mode : TQ-L
- - Product Material : Aluminum Alloy
  - ① Support Phone & IPad.(Within 12.9 in)
  - ② Lightweight and easy to assemble and simple to operate. ③ You can use a variety of photography equipment including mirr Screw hole \_\_\_\_

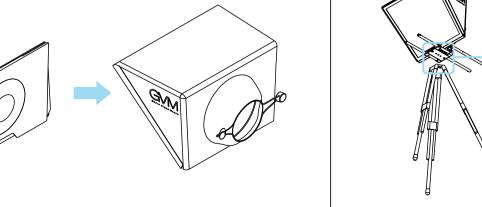
After assembly



**INSTALLATION** 



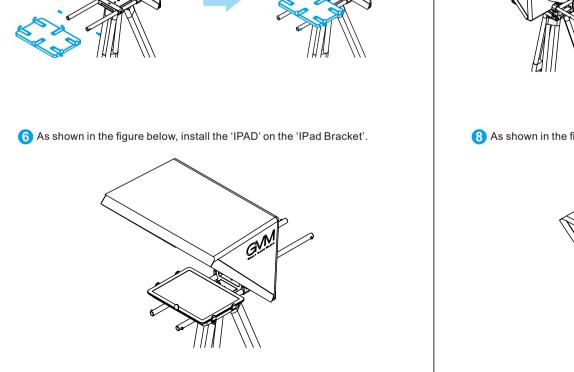
1 As shown in the figure below, install the 'mirror screen assembly' to the 'base'



# 4 Install the 'prompter' on the tripod as shown in the figure below.

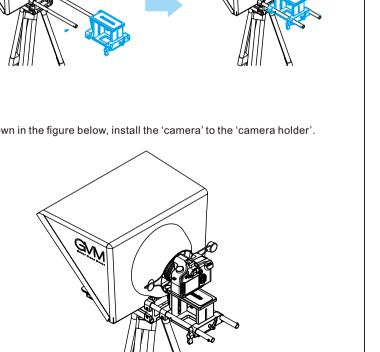
3 As shown in the figure below, install the 'shading cover' to the 'mirror screen

assembly' through the magnet on the 'shading cover'.



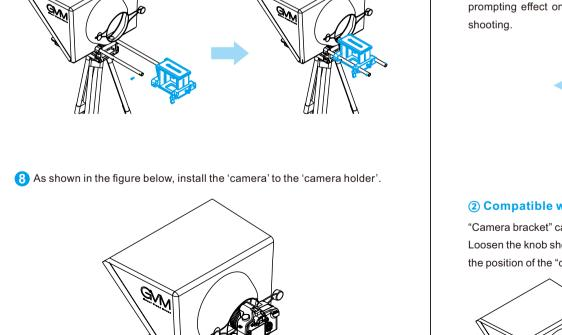
5 As shown in the figure below, first loosen the screws on the front of the 'base',

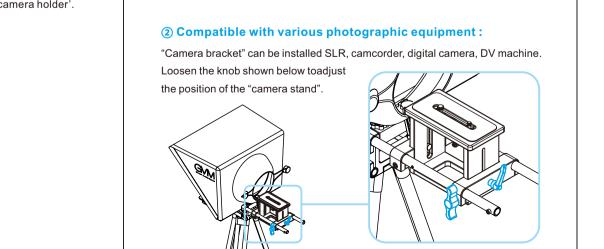
install the 'IPad bracket' on the 'base', and then install the screws back.



7 As shown in the figure below, first loosen the screws at the back of the 'base',

install the 'camera bracket' to the 'base', and then install the screws back.





# **FUNCTION & USE APP SETTING**

# ① Reflect the content displayed by IPad:

Open the "GVM Teleprompter" software in the IPAD  $\rightarrow$  enter the APP, you The mirror screen can reflect the content displayed on the IPAD below when the can set the content of the prompt, font size, playback speed, background camera is shooting, so that the person being photographed can see the content color and whether to mirror or not through the APP. of the IPAD in the mirror screen directly looking at the lens, which has a good

prompting effect on the person being photographed, and does not Affect the ♠ Key vibration ■(i) Key sound

① On the main interface of the APP, click on the "+" in the upper left corner to create a play file, you can choose "Add directly" is written on the APP, and can also import existing txt or Word files on the phone. The play file is created  $\rightarrow$  a new play file appears on the main interface of the APP.


# ② On the main interface of the APP, click on the right side of the file to be set: " 🗓 " Delete Files;

playback setting interface. Here you can also set the font size and

broadcast, Play speed, background color and whether to mirror.

the main interface of the APP.

" 🖍 " Modify the content of the file; "igoplus" To enter the play interface ightharpoonup click "igoplus" on the play interface to start / pause the text; Click " : " in the lower right corner to set the font size, playback speed, and background when playing text. Color and



# NOTIFICATION

- The product is not waterproof, please use it in a rain-proof environme
  - The product is not anti-corrosion. Do not let the product come into contact with any corrosive liquid.
  - 3 When the product is in use, ensure that the product is placed firmly to prevent the product from falling and being damaged.

# whether it is mirrored; click on the " $\leftarrow$ " in the lower left corner to return to ③ On the main interface of the APP, click " 🌣 " in the upper right corner to enter the setting interface → click on the play setting to enter Enter the

**PRESERVATIO** 

Do not store this machine in a highly humid environment with strong direct

it will damage the surface processing layer. Maintenance: If the machine is faulty or its performance is degraded, please do not repair it

malfunction, please contact us in time, and we will do our best for you.

Accessories: Please use the accessories provided by the manufacturer or approved accessory products in order to give full play to the best performance.

otherwise the warranty rights will be lost.

Name Quantity Mirror component 1

Control Manual 1

Hood 1 Baase 1 lpad bracket Camera bracket 1

Cleaning: Please use a damp cloth to clean, do not use any detergent or solvent, otherwise

yourself to avoid damage to the machine and loss of warranty rights. In case of machine

Warranty: This machine does not contain modifiable parts. Do not disassemble or mod