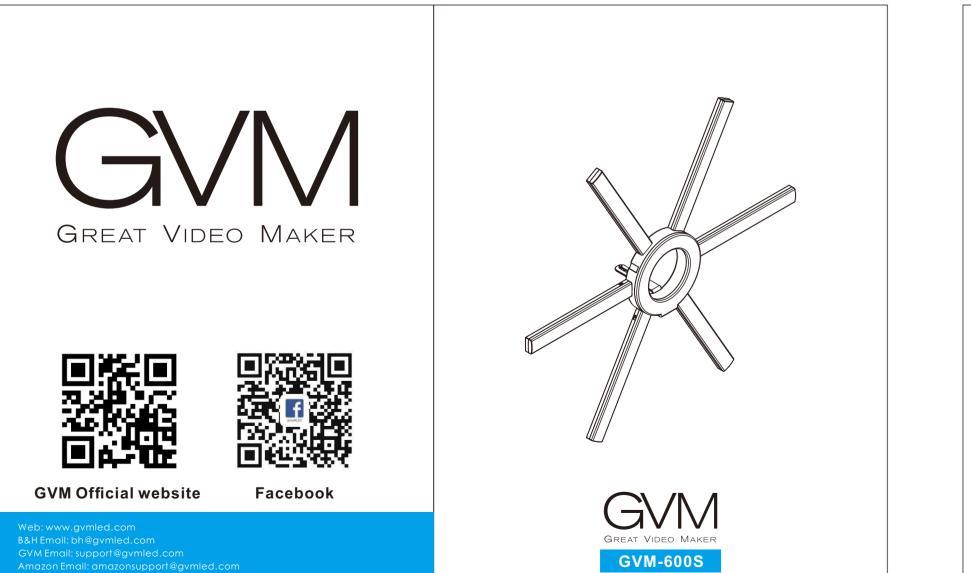
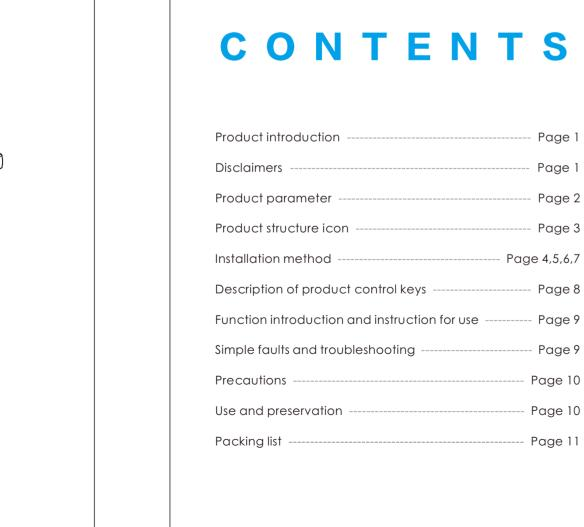
\_\_\_\_ 120.00 mm ─\_**►** 





Welcome to use "GVM-600S", this product is specially designed for the senior Product model : GVM-600S photography enthusiasts. Product usage scenarios are available for live broad cast / outdoor / studio photography, etc., and can also be used for YouTube

Product Name : Photography lights video capture. The main features of the product are: Product Type: Photography Fill Light, Multiple assembling methods, ① Steplessly adjustable dual color temperature characteristics, with a color

- Dual color temperature electrodeless light control range of 3200K ~ 5600K, with 480 of LED bulbs, and a color rendering index of 97+, helping to restore and enrich the color of objects, providing Lamp beads quantity: 480 you with natural and vivid Shooting effect. Features / Features : High color rendering index lamp beads
- ② With digital screen display and stable system.
- 3 Multiple assembly and use methods, can be flexibly assembled according Installation method ----- Page 4,5,6,7 to the needs of fill light; can effectively control the light. Custom control fill light, allowing you to easily and easily shoot the results you want. Description of product control keys ----- Page 8 We firmly believe that the correct use of this product will definitely help your

carefully read the following user guide.

Light angle of lamp bead: 120° shooting work. Before using the product, we strongly recommend that you Light adjustment method : Stepless adjustment

PARAMETER

Color temperature : 3200K~5600K

Cooling : Natural heat dissipation

Product Size(mm): 800\*720\*156

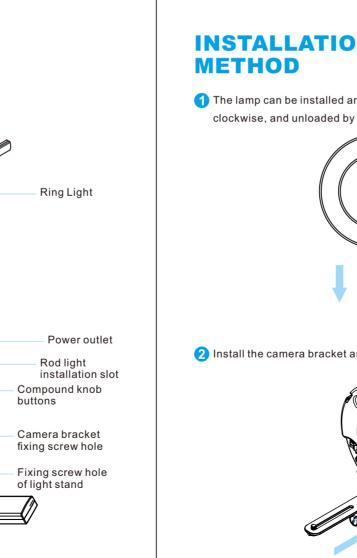
Product material : Plastic

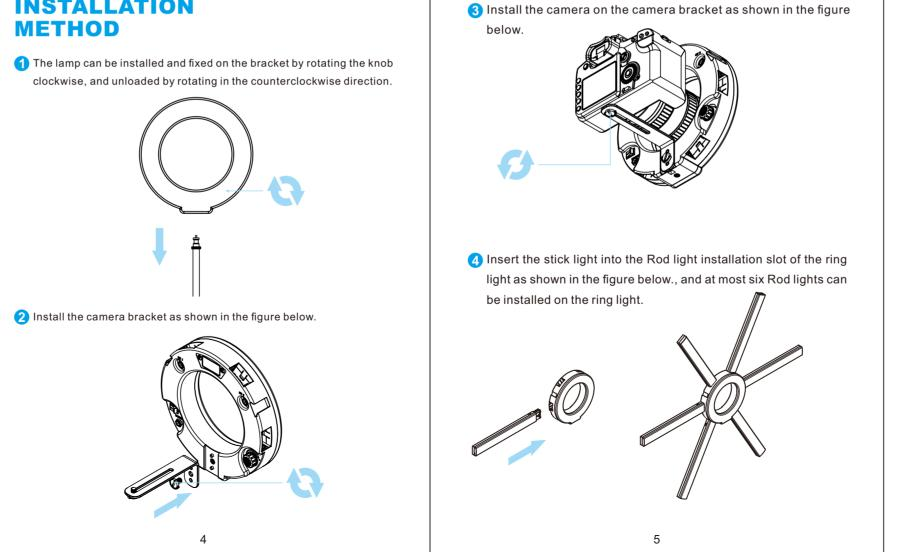
Product Weight : 1.4KG

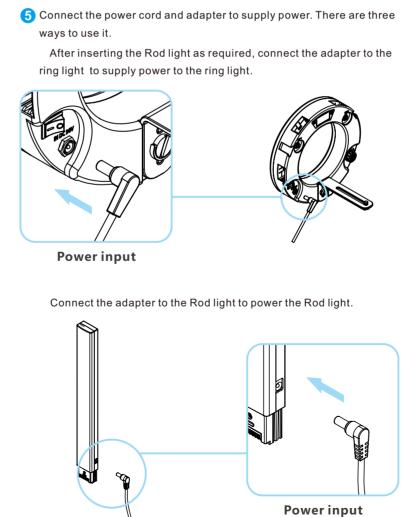
Brightness: 5000lux/0.5m, 1950lux/1m

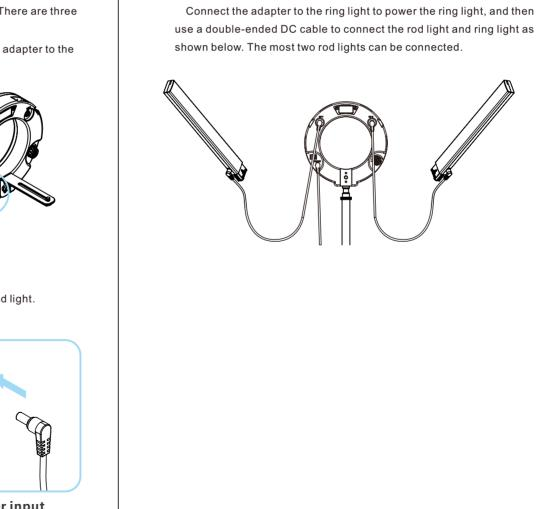
- 1. Before using this product, please read the instructions carefully and make sure Power: 90W use the product correctly. If you don't obey the instructions and warnings, you maybe cause harm to yourself and the people around, or even damage the
- Power supply mode : DC input product and other things around. 2. Once you use this product, you are deemed to have read the disclaimer and warning Commodity origin : China. Huizhou carefully, understand and acknowledge all the terms and contents of this statement, and promise to take full responsibility for the use of this product and possible

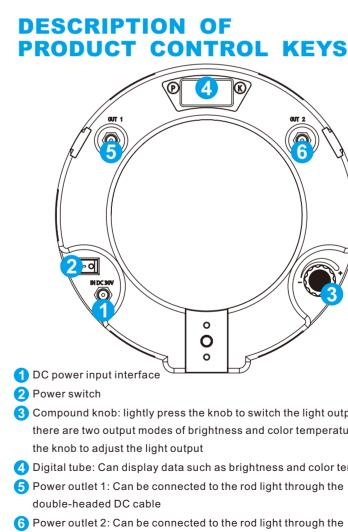
# Rod light — Camera bracket -Power input -Power input \_\_\_\_

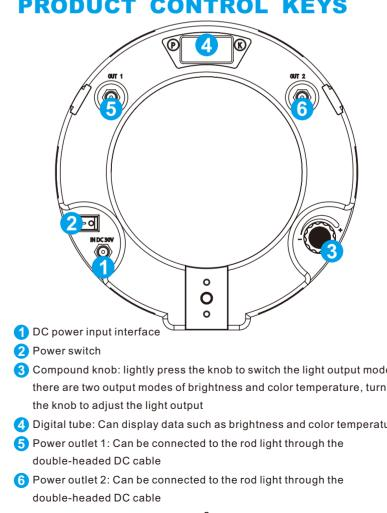


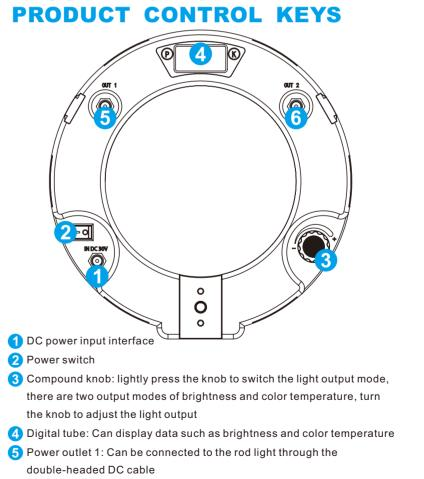












# **FUNCTION INSTRUCTION & INSTRUCTION FOR USE** (1) Adjust brightness (BRG): range 10%~99%

2) Adjust color temperature (CCT): range 3200K~5600K

temperature, then turn the knob to adjust color temperature.

Press the compound knob to switch the light output mode to colo

then turn the knob to adjust the brightness.

③ Digital tube :

not light up

The product is not anti-corrosion, therefore do not let the product touc Press the compound knob to switch the light output mode to brightnes

3 When using the product, make sure the product is put firmly and prevent

1) The product is not waterproof, please use it in rainproof environment

from falling and damage.

If the product will not be used for a long time, please switch off the power to reduce energy loss.

Can display data such as brightness and color temperature

Check the matching power adapter is well contacted with

indicator light up or not.

# **USE AND PRESERVATIO**

Do not put the product in a highly humid, strong electromagnetic field, direct sunlight, high-temperature environment. If not use the product for a long time, disconnect the power.

Clean: Before clean, disconnect the power plug. And use wet cloth rather than any

detergent or soluble liquid, avoiding damaging the surface layer. Power: Make sure the power is in the demanded range, not too high or too low.

Repairing: If there is fault or performance degradation, do not unpack the shell by yourself, avoiding damage the machine and lose the right of maintenance. When there is a fault, do not hesitate to contact us, and we will do our best to deal with the problem. Accessories: Please use the accessories provided by manufacturer and approved ones, in order to maximize the performance.

**PACKING LIST** 

User Manual 1

Ring Light 1 Rod light 6 Power Cord 1 Adapter 1 Camera bracket 1 Screw 1 Carrying Case

Guarantee: Do does not modify the product, or you will lose the right of maintenance